Upgrade

RESULTS RANKINGS CALENDAR ATHLETES TEAMS COVERAGE TRAIN Upgrade





SCOTLAND COUNTY HIGH SCHOOL RELAYS 2025

View Live Results

Registration Closed - View Your Entries

Apr 10, 2025 **Scotland County** Memphis, MO

Hosted by: Scotland County High School Timing/Results: MoFast Timing

Meet History

Home

Results

Teams

Entries

Results

View Mode: Formatted Elite Performances (1)

* Results below have been formatted by MileSplit. If you see any discrepancies please see "Completed" Results

◀ All Results

Boys 100 Meter Dash Finals

PLACE	VIDEO	ATHLET	E		TEAM	MARK	WIND	HEAT
1			Corbin Campbell-Johnson	9	Putnam County High School	11.55		3
2		%	Creighton Karhoff	10	Knox County High School	11.74		3
3			Tony Linhart	12	Milan High School	11.77		3
4			Cooper Clair	11	Knox County High School	11.92		3
5			Diego Lopez	11	Putnam County High School	12.06		3
6			Isaac Cullers	11	Schuyler County High School	12.08		3
7		@	Kayden Ford	9	Clark County High School	12.55		2
8			Frederik Winther	10	Scotland County High School	12.57		2
9			CADEN TAYLOR	11	Brashear High School	12.59		3
10			Layne Stott	12	Scotland County High School	12.63		3
11		E.	Kaydn Aldridge	10	Heartland Christian Academy	12.67		2
12		##	Aidan Robbins	10	Heartland Christian Academy	12.71		2
13			Jariel Colon	9	Milan High School	12.96		2
14			Danny Priebe	10	Schuyler County High School	13.12		2
15			Noah Shannon	11	Brashear High School	14:25.67		1
16		8	Landon Roberts	9	Clark County High School	15:28.77		1

Events List

Boys 100 Meter Dash Finals Boys 200 Meter Dash Finals

Boys 400 Meter Dash Finals

Boys 800 Meter Run Finals

Boys 1600 Meter Run Finals

Boys 3200 Meter Run Finals Boys 110 Meter Hurdles Finals

Boys 300 Meter Hurdles Finals

Boys 4x100 Meter Relay Finals

Boys 4x200 Meter Relay Finals

Boys 4x400 Meter Relay Finals

Boys 4x800 Meter Relay Finals

Boys High Jump Finals

Boys Long Jump Finals

Boys Triple Jump Finals

Boys Discus Finals

Boys Javelin Finals

Boys Shot Put Finals

Girls 100 Meter Dash Finals

Girls 200 Meter Dash Finals

Girls 400 Meter Dash Finals

Girls 800 Meter Run Finals

Girls 1600 Meter Run Finals

Girls 3200 Meter Run Finals

Girls 100 Meter Hurdles Finals

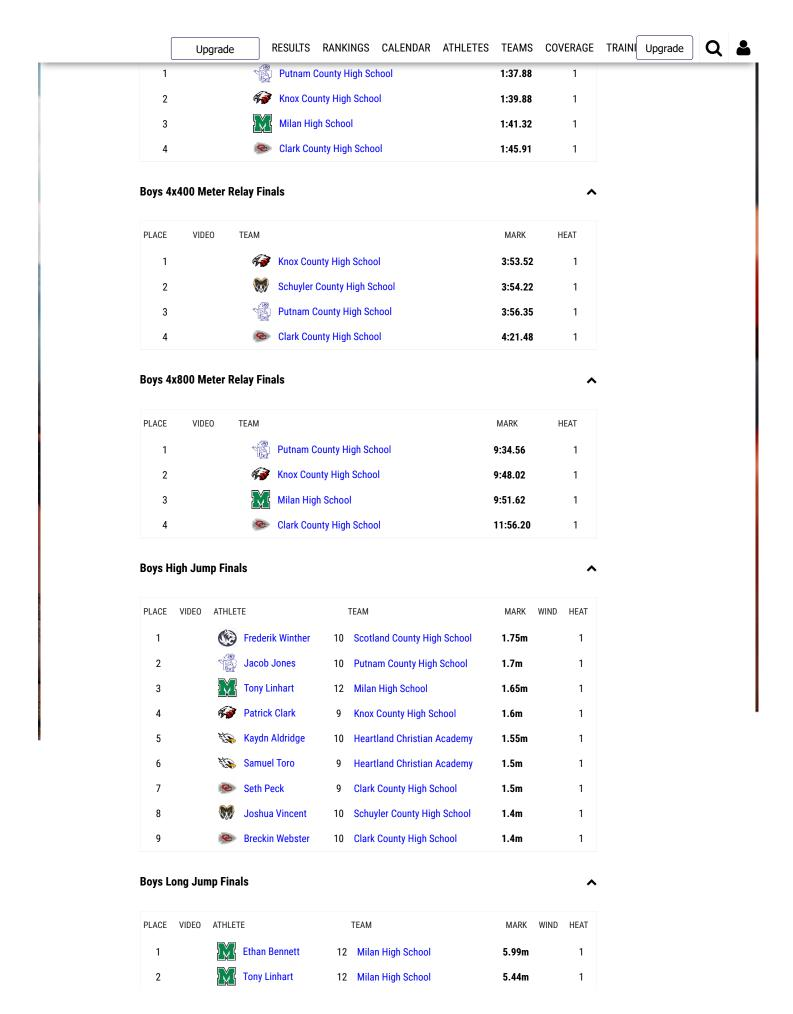
Girls 300 Meter Hurdles Finals

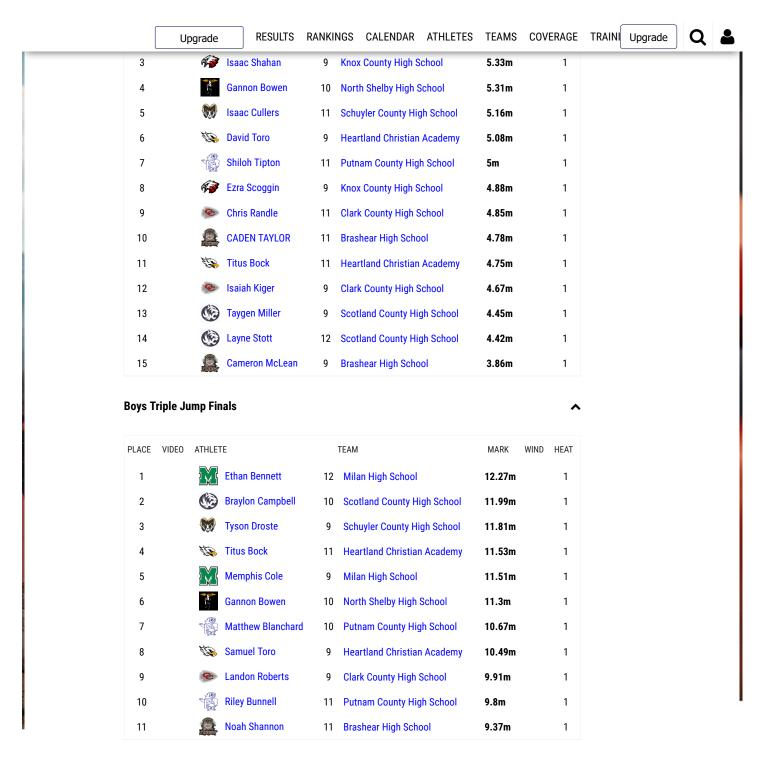
Girls 4x100 Meter Relay Finals

	Upgrad	e	RESULTS	RANKI	11103	CALENDAR	ATHLETES	TEAMS	COV	ERAGE	TRAINI Upg	grade JU Meter I	Kelav Fir
DI AOF	VIDEO ATUI					T5444		MARK			Girls 4x80		•
PLACE	VIDEO ATHL					TEAM		MARK	WIND	HEAT	Girls High		
1		1	bin Campbell-C		9	Putnam County	-	23.62		2	Girls Long	រ Jump Fi	nals
2	<u>l</u> Ý	ı	xis Castillo-Go		12	3		24.15		2	Girls Tripl	e Jump F	inals
3	6		ighton Karhoff		10	Knox County H	igh School	24.25		2	Girls Disc	us Finals	
4	**	Coc	per Clair		11	Knox County H	igh School	24.94		2	Girls Jave		
5		Tys	on Droste		9	Schuyler Count	ty High School	24.96		2	Girls Shot	Put Fina	is
6	THE STATE OF THE S	Shil	oh Tipton		11	Putnam County	y High School	24.99		2		М	ileSp
7		Mas	son Oliver		9	Schuyler Count	ty High School	25.60		2	To get t	the full c	depth
8		Free	derik Winther		10	Scotland Coun	ty High School	25.66		1	_	k	econ
9	\$\$P	Aid	an Robbins		10	Heartland Chri	stian Academy	25.85		1			JOIN
10	8	Chr	is Randle		11	Clark County H	ligh School	26.08		1			
11		Lay	ne Stott		12	Scotland Coun	ty High School	26.69		2			
12		CAI	DEN TAYLOR		11	Brashear High	School	26.73		1			
13	40	Dav	rid Toro		9	Heartland Chri	stian Academy	27.02		1			
							ligh Cohool	27.69		1			
14	©.	Dall	las Davis		9	Clark County H	ligii School	_,,,,,					
15	© © 00 Meter Da	, Noa	ah Shannon		9	Clark County H Brashear High		29.60		1			
15	00 Meter Da	Noa	ah Shannon		11				WIND				
15 Boys 4		sh Fi	ah Shannon		11 TE	Brashear High	School	29.60	WIND	^			
15 Boys 4 PLACE	VIDEO ATHL	sh Fi	ah Shannon nals	nzalez	11 TE 9	Brashear High	School High School	29.60 MARK	WIND	▲ HEAT			
15 Boys 4 PLACE 1	VIDEO ATHL	sh Fi Tys Ale:	nals on Droste		11 TE 9	Brashear High EAM Schuyler County	School High School	29.60 MARK 55.64	WIND	HEAT 2			
15 Boys 4 PLACE 1 2	VIDEO ATHL	sh Fi Tys Ale:	nals on Droste xis Castillo-Go		11 7 9 12 11	Brashear High EAM Schuyler County Milan High Scho	School High School ool gh School	29.60 MARK 55.64 56.14	WIND	HEAT 2			
15 Boys 4 PLACE 1 2 3	VIDEO ATHL	Sh Fi Tys Ale: Gra Cha	nals on Droste xis Castillo-Go		11 TE 9 12 11 9	Brashear High EAM Schuyler County Milan High Scho Knox County Hig	School High School School High School	29.60 MARK 55.64 56.14 56.78	WIND	HEAT 2 2 2 2			
15 Boys 4 PLACE 1 2 3 4	VIDEO ATHL	sh Fi Tys Gra Cha	nals on Droste xis Castillo-Go yson Miller arles Dickerson	1	11 TE 9 12 11 9 9	EAM Schuyler County Milan High Scho Knox County Hig	School High School High School High School	29.60 MARK 55.64 56.14 56.78 57.15	WIND	HEAT 2 2 2 2 2 2			
15 Boys 4 PLACE 1 2 3 4 5	VIDEO ATHL	Sh Fi Tys Gra Cha	nals on Droste xis Castillo-Gor yson Miller arles Dickerson mphis Cole	1	TITE 9 12 11 9 9 11	EAM Schuyler County Milan High Scho Knox County Hig Putnam County I	School High School School High School High School School	29.60 MARK 55.64 56.14 56.78 57.15	WIND	HEAT 2 2 2 2 2 2			
15 Boys 4 PLACE 1 2 3 4 5 6	VIDEO ATHL	sh Fi Tys Ale: Cha	nals on Droste xis Castillo-Gor yson Miller arles Dickerson mphis Cole ous Hunolt	1	111 9 12 11 9 11 9 11 9	EAM Schuyler County Milan High Scho Knox County Hig Putnam County I Milan High Scho Knox County Hig	School High School High School High School High School High School	29.60 MARK 55.64 56.14 56.78 57.15 57.75	WIND	HEAT 2 2 2 2 2 2 2			
15 Boys 4 PLACE 1 2 3 4 5 6 7	VIDEO ATHL	sh Fi Tys Gra Cha Alic Mas	on Droste xis Castillo-Goo yson Miller arles Dickerson mphis Cole bus Hunolt son Oliver	1	11 TE 9 12 11 9 9 11 9 10	EAM Schuyler County Milan High Scho Knox County Hig Putnam County I Milan High Scho Knox County Hig	School High School High School High School High School High School	29.60 MARK 55.64 56.78 57.15 57.75 58.44 58.61	WIND	HEAT 2 2 2 2 2 2 2 2			
15 Boys 4 PLACE 1 2 3 4 5 6 7 8	VIDEO ATHL	sh Fi Tys Ale Cha Alic Maa Bre	ah Shannon nals on Droste xis Castillo-Goo yson Miller arles Dickerson mphis Cole bus Hunolt son Oliver ckin Webster	1	11 TE 9 12 11 9 9 10 10 10	EAM Schuyler County Milan High Scho Knox County Hig Putnam County I Milan High Scho Knox County Hig Schuyler County Clark County Hig	School High School	29.60 MARK 55.64 56.14 56.78 57.15 57.75 58.44 58.61 59.05	WIND	HEAT 2 2 2 2 2 2 1			
15 Boys 4 PLACE 1 2 3 4 5 6 7 8 9	VIDEO ATHL	sh Fi Tys Ale: Cha Alic Ma: Bre Mat	on Droste xis Castillo-Go yson Miller arles Dickerson mphis Cole bus Hunolt son Oliver ckin Webster	1	111 9 12 11 9 11 9 10 10 9	EAM Schuyler County Milan High Scho Knox County Hig Putnam County Hig Schuyler County Schuyler County Clark County Hig	School High School	29.60 MARK 55.64 56.78 57.15 57.75 58.44 58.61 59.05 59.39	WIND	HEAT 2 2 2 2 2 2 1 2			
15 Boys 4 PLACE 1 2 3 4 5 6 7 8 9 10	VIDEO ATHL	sh Fi Tys Alec Cha Alic Mag Bre Mat Dav	on Droste xis Castillo-Go yson Miller arles Dickerson mphis Cole bus Hunolt son Oliver ckin Webster tthew Blanchar	1	111 9 12 11 9 11 9 10 10 9	EAM Schuyler County Milan High Scho Knox County Hig Putnam County Hig Schuyler County Clark County Hig Putnam County Hig	School High School Chool High School High School High School	29.60 MARK 55.64 56.14 56.78 57.15 57.75 58.44 58.61 59.05 59.39 1:00.53	WIND	HEAT 2 2 2 2 2 2 1 2 1			
15 Boys 4 PLACE 1 2 3 4 5 6 7 8 9 10 11	VIDEO ATHL	Ssh Fi Tys Gra Cha Cha Bre Mai Dav Kay	nals on Droste xis Castillo-Goo yson Miller arles Dickerson mphis Cole bus Hunolt son Oliver ckin Webster tthew Blanchar vid Toro de Erwin	rd	111 9 11 9 11 9 11 9 10 9 9 9	EAM Schuyler County Milan High Scho Knox County Hig Putnam County Hig Schuyler County Clark County Hig Putnam County Hig Putnam County Hig Putnam County Hig	School High School School High School	29.60 MARK 55.64 56.14 56.78 57.15 57.75 58.44 58.61 59.05 59.39 1:00.53 1:00.61	WIND	PHEAT 2 2 2 2 2 2 1 2 1 1			
15 Boys 4 PLACE 1 2 3 4 5 6 7 8 9 10 11 12	VIDEO ATHL	ssh Fi Tys Ale Cha Cha Mai Alic Mai Dav Kay	nals on Droste xis Castillo-Goo yson Miller arles Dickerson mphis Cole ous Hunolt son Oliver ckin Webster tthew Blanchar vid Toro de Erwin	rd	111 9 112 111 9 111 9 110 9 10 9 10	Brashear High EAM Schuyler County Milan High Scho Knox County Hig Putnam County Hig Schuyler County Clark County Hig Putnam County Hig Putnam County Hig Putnam County High Clark County High Clark County High Clark County High Clark County High	School High School tian Academy chool gh School tian Academy	29.60 MARK 55.64 56.14 56.78 57.15 57.75 58.44 59.05 59.39 1:00.53 1:00.61 1:00.68	WIND	HEAT 2 2 2 2 2 1 1 1			



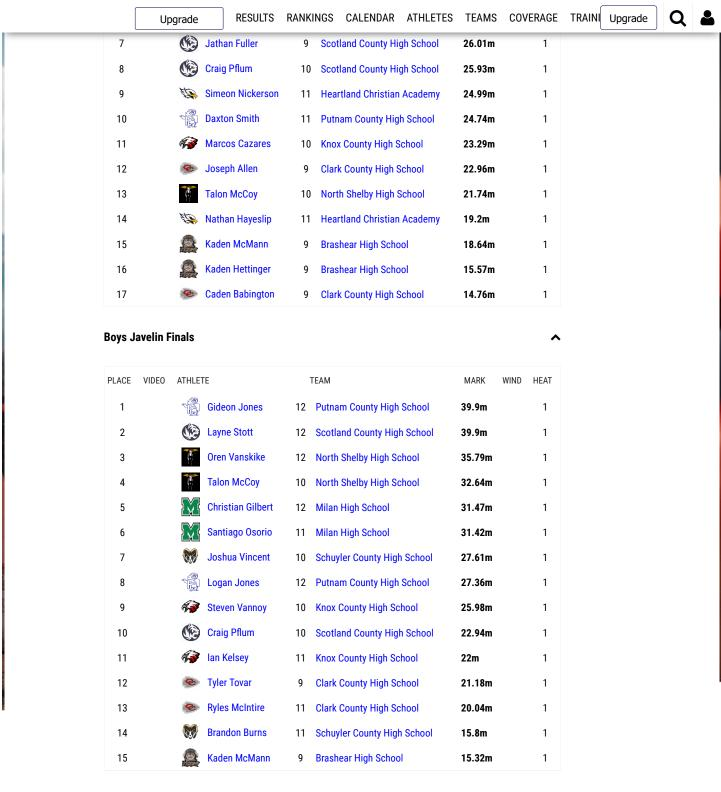






Boys Discus Finals

PLACE	VIDEO	ATHLET	ΓE		TEAM	MARK	WIND	HEAT
1		The state of the s	Drake Prange	10	North Shelby High School	46.2m		1
2			Christian Gilbert	12	Milan High School	37.49m		1
3			Acen Akers	12	Schuyler County High School	30.28m		1
4			Matthew McMillen	10	Putnam County High School	29.34m		1
5			William Frazier	10	Milan High School	27.79m		1
6			Alious Hunolt	11	Knox County High School	26.67m		1



Boys Shot Put Finals

PLACE	VIDEO	ATHLE	ΓE		TEAM	MARK	WIND	HEAT
1			Drake Prange	10	North Shelby High School	14.05m		1
2			Acen Akers	12	Schuyler County High School	13.74m		1
3		Tay	Oren Vanskike	12	North Shelby High School	12.07m		1
4			Deacon Schoonover	11	Schuyler County High School	11.84m		1

	Upgrade						
5		Caleb Pearce	12	Milan High School	11.68m	1	
6	F	Landon McCarty	12	Knox County High School	10.77m	1	
7		Santiago Osorio	11	Milan High School	10.64m	1	
8	*3	Matthew McMillen	10	Putnam County High Sch	10.11m	1	
9	THE STATE OF THE S	Simeon Nickerson	11	Heartland Christian Acad	demy 10.11m	1	
10		Jathan Fuller	9	Scotland County High Sci	hool 9.78m	1	
11		Ian Kelsey	11	Knox County High School	9.17m	1	
12	8	Ryles McIntire	11	Clark County High Schoo	8.89m	1	
13	E. S. C.	Nathan Hayeslip	11	Heartland Christian Acad	demy 8.64m	1	
14	8	Liam McIntire	9	Clark County High Schoo	8.43m	1	
15		Kaden McMann	9	Brashear High School	7.62m	1	
16		Lane Pflum	11	Scotland County High Sci	hool 7.34m	1	
	All bo						
17 Girls 1	00 Meter Dash	Kaden Hettinger	9	Brashear High School	5.94m	1	
	00 Meter Dasi	n Finals		Brashear High School	5.94m MARK		
Girls 1		n Finals		TEAM	MARK	^	
Girls 1	VIDEO ATHLE	n Finals		TEAM	MARK	WIND HEAT	
Girls 1 PLACE	VIDEO ATHLE	n Finals TE KWYN HAMLIN	12	TEAM Scotland County High Sc	MARK chool 12.83 chool 13.33	WIND HEAT	
Girls 1 PLACE 1 2	VIDEO ATHLE	n Finals TE KWYN HAMLIN Charlee Holland	12 11 11	TEAM Scotland County High Sc Scotland County High Sc	MARK Shool 12.83 Shool 13.33	WIND HEAT 2 2	
Girls 1 PLACE 1 2 3	VIDEO ATHLE	n Finals TE KWYN HAMLIN Charlee Holland Traylen Brundage	12 11 11	TEAM Scotland County High Sc Scotland County High Sc Putnam County High Sch North Shelby High Schoo	MARK Shool 12.83 Shool 13.33	WIND HEAT 2 2 2	
PLACE 1 2 3 4	VIDEO ATHLE	n Finals TE KWYN HAMLIN Charlee Holland Traylen Brundage Harper Copenhaver	12 11 11	Scotland County High Sc Scotland County High Sc Putnam County High Sch North Shelby High Schoo Milan High School	MARK Shool 12.83 Shool 13.33 nool 13.43 ol 13.66 13.79	WIND HEAT 2 2 2 2 2	
Girls 1 PLACE 1 2 3 4 5	VIDEO ATHLE	N Finals TE KWYN HAMLIN Charlee Holland Traylen Brundage Harper Copenhaver Annamarie Smith	12 11 11 11 12	TEAM Scotland County High Sc Scotland County High Sc Putnam County High Sch North Shelby High School	MARK chool 12.83 chool 13.33 chool 13.43 chool 13.66 13.79 chool 13.85	WIND HEAT 2 2 2 2 2 2 2	
PLACE 1 2 3 4 5 6	VIDEO ATHLE	rE KWYN HAMLIN Charlee Holland Traylen Brundage Harper Copenhaver Annamarie Smith Jaci Rihanek	12 11 11 11 12 11	TEAM Scotland County High Sc Scotland County High Sc Putnam County High School North Shelby High School Milan High School Heartland Christian Acad	MARK shool 12.83 shool 13.33 nool 13.43 ol 13.66 13.79 demy 13.85 nool 14.25	WIND HEAT 2 2 2 2 2 2 2 2	
Girls 1 PLACE 1 2 3 4 5 6 7	VIDEO ATHLE	KWYN HAMLIN Charlee Holland Traylen Brundage Harper Copenhaver Annamarie Smith Jaci Rihanek Hannah Jones	12 11 11 11 12 11	Scotland County High Sc Scotland County High Sc Putnam County High School Milan High School Heartland Christian Acad Putnam County High Sch	MARK Shool 12.83 Shool 13.33 nool 13.43 ol 13.66 13.79 demy 13.85 nool 14.25 demy 14.31	WIND HEAT 2 2 2 2 2 2 2 2 2 2 2	
Girls 1 PLACE 1 2 3 4 5 6 7 8	VIDEO ATHLE	KWYN HAMLIN Charlee Holland Traylen Brundage Harper Copenhaver Annamarie Smith Jaci Rihanek Hannah Jones Leah Robbins	12 11 11 11 12 11 9	Scotland County High Sc Scotland County High Sc Putnam County High Sch North Shelby High School Milan High School Heartland Christian Acad Putnam County High Sch Heartland Christian Acad	MARK Shool 12.83 Shool 13.33 Shool 13.43 Shool 13.66 Shool 13.79 Shool 14.25 Shool 14.25 Shool 14.31	WIND HEAT 2 2 2 2 2 2 2 2 2 2 2 2 2	
Girls 1 PLACE 1 2 3 4 5 6 7 8 9	VIDEO ATHLE	KWYN HAMLIN Charlee Holland Traylen Brundage Harper Copenhaver Annamarie Smith Jaci Rihanek Hannah Jones Leah Robbins Brynn Schwieter	12 11 11 11 12 11 9 12	Scotland County High Sc Scotland County High Sc Putnam County High School Milan High School Heartland Christian Acad Putnam County High School Heartland Christian Acad Knox County High School	MARK School 12.83 School 13.33 nool 13.43 ol 13.66 13.79 demy 13.85 nool 14.25 demy 14.31 ol 14.53 15.56	WIND HEAT 2 2 2 2 2 2 2 2 2 2 1	
Girls 1 PLACE 1 2 3 4 5 6 7 8 9 10	VIDEO ATHLE	KWYN HAMLIN Charlee Holland Traylen Brundage Harper Copenhaver Annamarie Smith Jaci Rihanek Hannah Jones Leah Robbins Brynn Schwieter Kiara Ramos	12 11 11 12 11 9 12 10	Scotland County High Sc Scotland County High Sc Putnam County High Schoo Milan High School Heartland Christian Acad Putnam County High Schoo Heartland Christian Acad Knox County High Schoo Milan High School	MARK shool 12.83 shool 13.33 nool 13.43 ol 13.66 13.79 demy 13.85 nool 14.25 demy 14.31 ll 14.53 15.56 ol 15.65	WIND HEAT 2 2 2 2 2 2 2 2 2 1 1	

Girls 200 Meter Dash Finals

PLACE VIDEO	ATHLETE	TEAM	MARK WIND HEAT
1	KWYN HAMLIN	12 Scotland County High School	26.58 2
2	Adison Strong	10 Knox County High School	28.73 2
3	Annamarie Smith	12 Milan High School	29.35 2
4	Lillie Penn	10 Knox County High School	29.54 2

rade RESULTS RANKINGS CALENDAR ATHLETES TEAMS COVERAGE TRAIN Upgra
Harper Copenhaver 11 North Shelby High School 29.72 2
Adelle Uhlmeyer 12 North Shelby High School 29.85 2
Madison Boyd 10 Clark County High School 30.01 1
Leah Robbins 12 Heartland Christian Academy 30.13 2
Vivian Gilworth 9 Putnam County High School 30.24 1
Tayven Cottey 9 Putnam County High School 30.95 1
Maci Cochenour 11 Clark County High School 31.43 2
Hannah Farris 11 Schuyler County High School 31.44 1
Kennedy Gray 9 Brashear High School 32.22 1
Vanessa Mulaba 9 Milan High School 33.37 1
Dash Finals
THLETE TEAM MARK WIND HEAT
Harper Copenhaver 11 North Shelby High School 1:07.78 2
Haley Wood 9 Putnam County High School 1:08.07 2
Madison Boyd 10 Clark County High School 1:09.41 2
Jenna Knowles 12 Putnam County High School 1:12.78 2
Jazmin Cisneros 11 Milan High School 1:13.09 2
Melayna Miller 10 Knox County High School 1:14.03 2
Brynn Schwieter 10 Knox County High School 1:16.24 1
Vanessa Mulaba 9 Milan High School 1:26.73 1
Run Finals
THLETE TEAM MARK WIND HEAT
Presley Ames 9 Clark County High School 2:54.27 1
Emelia Flores 10 North Shelby High School 2:57.32 1
Rachel Mitchell 10 Knox County High School 3:00.80 1
Theron Brummit 11 North Shelby High School 3:09.97 1
Merkel Seddoh 9 Milan High School 3:21.61 1
GraycieMae Tennill 9 Putnam County High School 3:26.04 1
Riley Burkhiser 9 Putnam County High School 3:39.65 1
Jaylee Banner 9 Milan High School 3:41.90 1
r Run Finals

9 Clark County High School

TEAM

HEAT

1

WIND

MARK

6:30.83

PLACE VIDEO ATHLETE

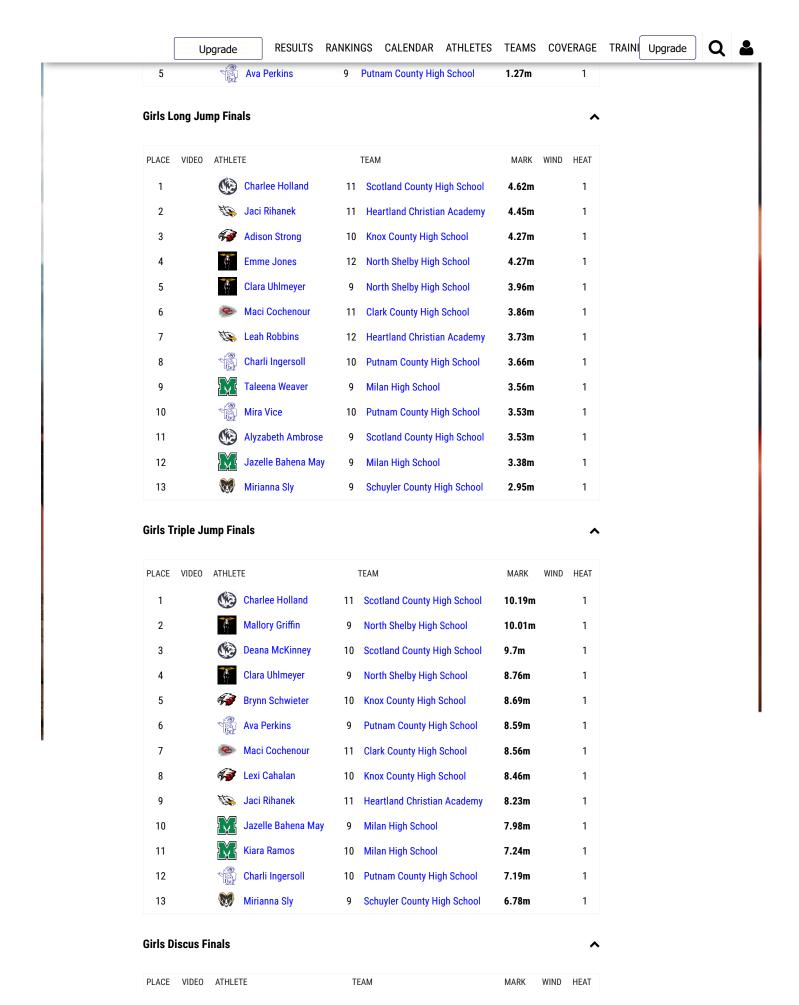
1





Girls High Jump Finals

VIDEO ATHLETE TEAM **PLACE** MARK WIND HEAT **KWYN HAMLIN** 12 Scotland County High School 1 1.57m 1 Allise Perkins **Putnam County High School** 2 12 1.52m 1 Mallory Griffin 3 North Shelby High School 9 1.35m 1 Hannah Farris **Schuyler County High School** 1.3m 1 **Brooklynn Wallain Clark County High School** 5 9 1.27m 1 Lillie Penn 5 **Knox County High School** 1.27m 1



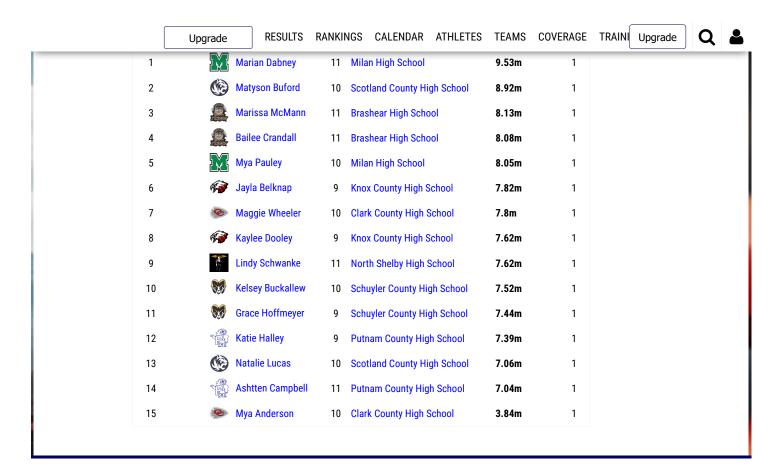
L	Upgrade	RESULTS	RANK	IINUS	CALENDAR	ATHLETES	TEAMS	COVERAGE	TRAINI Upg	rade
1		Marian Dabney	11	Milan	High School		25.76m	1		
2	F	Jayla Belknap	9	Knox	County High So	chool	22.81m	1		
3		Natalie Lucas	10	Scotl	and County Hig	h School	22.66m	1		
4	17	Ava Richardson	10	North	Shelby High So	chool	22.43m	1		
5		Lindy Schwanke	11	North	Shelby High So	chool	21.16m	1		
6		Katie Halley	9	Putna	am County High	School	20.75m	1		
7		Grace Hoffmeyer	9	Schu	yler County Higl	h School	20.5m	1		
8		Maggie Wheeler	10	Clark	County High So	chool	20.4m	1		
9		Kendra Sayre	10	Milan	High School		19.99m	1		
10		Oriahnna Overton	9	Putna	am County High	School	19.28m	1		
11		Kennedy Gray	9	Brash	near High Schoo	ol	18.92m	1		
12		Sadie Jackson	11	Scotl	and County Hig	h School	18.72m	1		
13	F)	Kaylee Dooley	9	Knox	County High So	chool	18.67m	1		
14		Marissa McMann	11	Brash	near High Schoo	ol	18.44m	1		
	-		10	Schu	yler County Higl	h School	17.98m	1		
15		Kelsey Buckallew	10							
15 16		Eden Kearse	10		County High So	chool	15.88m	1		
16	velin Finals		10	Clark	County High So	chool	15.88m	1		
16	VIDEO ATHLE	Eden Kearse	10		County High So	chool	15.88m MARK			
16 Girls Ja	VIDEO ATHLE	Eden Kearse TE Marian Dabney	10	Clark TEAM Milan	High School		MARK 29.67m	^		
16 Girls Ja PLACE 1 2	VIDEO ATHLE	Eden Kearse TE Marian Dabney Matyson Buford	10	Clark TEAM Milan Scotl	ı High School and County Hig	h School	MARK 29.67m 25.63m	WIND HEAT 1 1		
PLACE 1 2 3	VIDEO ATHLE	Eden Kearse TE Marian Dabney Matyson Buford Isabell Jones	10	TEAM Milan Scott	n High School and County Hig n Shelby High Sc	h School chool	MARK 29.67m 25.63m 24.71m	WIND HEAT 1 1 1		
16 Girls Ja PLACE 1 2 3 4	VIDEO ATHLE	TE Marian Dabney Matyson Buford Isabell Jones Ava Richardson	10 11 10	TEAM Milan Scotl North	n High School and County Hig n Shelby High Sc n Shelby High Sc	h School chool chool	MARK 29.67m 25.63m 24.71m 23.55m	WIND HEAT 1 1 1 1		
16 Girls Ja PLACE 1 2 3 4 5	VIDEO ATHLE	TE Marian Dabney Matyson Buford Isabell Jones Ava Richardson Maggie Wheeler	10 11 10 11	TEAM Milan Scotl North North	High School and County Hig Shelby High So Shelby High So County High So	h School chool chool	MARK 29.67m 25.63m 24.71m 23.55m 22.3m	WIND HEAT 1 1 1 1 1 1		
16 Girls Ja PLACE 1 2 3 4 5 6	VIDEO ATHLE	TE Marian Dabney Matyson Buford Isabell Jones Ava Richardson Maggie Wheeler Marissa McMann	10 11 10 11 10	TEAM Milan Scotl North North Clark	a High School and County Hig a Shelby High Sc a Shelby High Sc County High Sc near High School	h School chool chool	MARK 29.67m 25.63m 24.71m 23.55m 22.3m	WIND HEAT 1 1 1 1 1 1 1		
16 Girls Ja PLACE 1 2 3 4 5 6 7	VIDEO ATHLE	Eden Kearse TE Marian Dabney Matyson Buford Isabell Jones Ava Richardson Maggie Wheeler Marissa McMann Mya Pauley	10 11 10 11 10 11 10	TEAM Milan Scotl North Clark Brash	a High School and County High School Shelby High School County High School	h School chool chool chool	MARK 29.67m 25.63m 24.71m 23.55m 22.3m 22.28m 21.92m	WIND HEAT 1 1 1 1 1 1 1 1 1		
16 Girls Ja PLACE 1 2 3 4 5 6 7 8	VIDEO ATHLE	Eden Kearse TE Marian Dabney Matyson Buford Isabell Jones Ava Richardson Maggie Wheeler Marissa McMann Mya Pauley Jayla Belknap	10 11 10 11 10 10	TEAM Milan Scotl North North Clark Brash Milan Knox	a High School and County High School Shelby High School Gear High School High School County High Sc	h School chool chool ol	MARK 29.67m 25.63m 24.71m 23.55m 22.3m 22.28m 21.92m 19.76m	WIND HEAT 1 1 1 1 1 1 1 1 1 1		
16 Girls Ja PLACE 1 2 3 4 5 6 7 8 9	VIDEO ATHLE	Eden Kearse TE Marian Dabney Matyson Buford Isabell Jones Ava Richardson Maggie Wheeler Marissa McMann Mya Pauley Jayla Belknap Quinn Webb	10 11 10 11 10 11 10	Clark TEAM Milan Scotl North Clark Brash Milan Knox Putna	a High School and County High a Shelby High So County High School High School County High Sc	h School chool chool ol	MARK 29.67m 25.63m 24.71m 23.55m 22.3m 22.28m 21.92m 19.76m 19.71m	WIND HEAT 1 1 1 1 1 1 1 1 1 1 1		
16 Girls Ja PLACE 1 2 3 4 5 6 7 8 9 10	VIDEO ATHLE	Eden Kearse TE Marian Dabney Matyson Buford Isabell Jones Ava Richardson Maggie Wheeler Marissa McMann Mya Pauley Jayla Belknap Quinn Webb Albany Wood	10 11 10 11 10 11 10 9	TEAM Milan Scotl North Clark Brash Milan Knox Putna	a High School and County High a Shelby High Sc a Shelby High Sc county High Sc a High School County High Sc am County High	h School chool chool chool school school	MARK 29.67m 25.63m 24.71m 23.55m 22.3m 22.28m 21.92m 19.76m 19.71m 16.97m	WIND HEAT 1 1 1 1 1 1 1 1 1 1		
16 Girls Ja PLACE 1 2 3 4 5 6 7 8 9	VIDEO ATHLE	Eden Kearse TE Marian Dabney Matyson Buford Isabell Jones Ava Richardson Maggie Wheeler Marissa McMann Mya Pauley Jayla Belknap Quinn Webb Albany Wood Kennedy Gray	10 11 10 11 10 11 10 9	TEAM Milan Scotl North Clark Brash Milan Knox Putna	a High School and County High a Shelby High So County High School High School County High Sc	h School chool chool chool school school	MARK 29.67m 25.63m 24.71m 23.55m 22.3m 22.28m 21.92m 19.76m 19.71m	WIND HEAT 1 1 1 1 1 1 1 1 1 1 1		
16 Girls Ja PLACE 1 2 3 4 5 6 7 8 9 10	VIDEO ATHLE	Eden Kearse TE Marian Dabney Matyson Buford Isabell Jones Ava Richardson Maggie Wheeler Marissa McMann Mya Pauley Jayla Belknap Quinn Webb Albany Wood Kennedy Gray Sophia Xavier	10 11 10 11 10 11 10 9 11 12	Clark TEAM Milan Scotl North Clark Brash Milan Knox Putna Brash Scotl	a High School and County High School Shelby High School County High School County High School County High School am County High am County High am County High am County High	h School chool chool chool school school school school school h School	MARK 29.67m 25.63m 24.71m 23.55m 22.3m 22.28m 21.92m 19.76m 19.71m 16.97m	WIND HEAT 1 1 1 1 1 1 1 1 1 1 1 1 1		
16 Girls Ja PLACE 1 2 3 4 5 6 7 8 9 10 11	VIDEO ATHLE	Eden Kearse TE Marian Dabney Matyson Buford Isabell Jones Ava Richardson Maggie Wheeler Marissa McMann Mya Pauley Jayla Belknap Quinn Webb Albany Wood Kennedy Gray	10 11 10 11 10 11 10 9 11 12 9	Clark TEAM Milan Scotl North Clark Brash Milan Knox Putna Brash Scotl	a High School and County High School County High School High School County High School County High School County High School am County High am County High hear High School	h School chool chool chool school school school school school h School	MARK 29.67m 25.63m 24.71m 23.55m 22.3m 22.28m 21.92m 19.76m 19.71m 16.97m 16.38m	WIND HEAT 1 1 1 1 1 1 1 1 1 1 1 1 1 1 1		

MARK WIND HEAT

TEAM

Girls Shot Put Finals

PLACE VIDEO ATHLETE



© 2025 Copyright FloSports, Inc.

MileSplit Missouri Editor:,

Contact Us Privacy Policy Terms of Use Cookie Preferences / Do Not Sell or Share My Personal Information

Generated by 10.1.2.233 fresh in 58 milliseconds